

FlowCon EV Actuators

FlowCon Thermal Actuators, NC



SPECIFICATIONS

FlowCon EV.0.2

Supply voltage: 24V AC -10%/+20%, 50/60 Hz

Type: Thermal Power consumption: 1 W

Control signal: Analog 0-10V DC, normally closed

Failsafe function: Yes, normally closed¹

End switch: No

Operation time: Approximately 2½ minutes

Actuating force: 100N ±5%
Ambient temperature: 0°C to +60°C

Protection: IP54 including upside-down, protection class III
Cable: Plug-in, 3 wires x 0.22mm² PVC, standard 1 meter

FlowCon EV.0.3

Supply voltage: 230V AC ±10%, 50/60 Hz

Type: Thermal Power consumption: 1 W

Control signal: ON/OFF, normally closed Failsafe function: Yes, normally closed¹

End switch:

Operation time: Approximately 4 minutes

Actuating force: $100N \pm 5\%$ Ambient temperature: $0^{\circ}C$ to $+60^{\circ}C$

Protection: IP54 including upside-down, class II

Cable: Fixed, 2 wires x 0.75mm² PVC, standard 1 meter

Note 1: To ensure that the valve is in an open position during commissioning of the system, the actuator will be delivered in open position and remain in this position until it is electrically operated first time.

Tech note · february 2014 Page 1 of 4

SPECIFICATIONS (...continued)

FlowCon EV.0.4

Supply voltage: 24V AC/DC -10%/+20%, 50/60 Hz

Type: Thermal Power consumption: 1 W

Control signal: ON-OFF, normally closed Failsafe function: Yes, normally closed²

End switch: No

Operation time: Approximately 4 minutes

Actuating force: 100N ±5% Ambient temperature: 0°C to +60°C

Protection: IP54 including upside-down, class III

Cable: Fixed, 2 wires x 0.75mm² PVC, standard 1 meter

FlowCon EV.0.5

Supply voltage: 120V AC ±10%, 50/60 Hz

Type: Thermal Power consumption: 1 W

Control signal: ON/OFF, normally closed Failsafe function: Yes, normally closed²

End switch: No

Operation time: Approximately 4 minutes

Actuating force: $100N \pm 5\%$ Ambient temperature: $0^{\circ}C$ to $+60^{\circ}C$

Protection: IP54 including upside-down, protection class II

Cable: Fixed, 2 wires x AWG18 (0.82mm²) PVC, standard 1 meter

FlowCon EV.1.3

Supply voltage: 230V AC ±10%, 50/60 Hz

Type: Thermal Power consumption: 1 W

Control signal: ON/OFF, normally closed Failsafe function: Yes, normally closed²

End switch: Yes

Switching point: Approximately 2mm

Switching capacity: 230V AC, 5A ohm resistive load, 1A inductive load

Operation time: Approximately 4 minutes

Actuating force: $100N \pm 5\%$ Ambient temperature: $0^{\circ}C$ to $+60^{\circ}C$

Protection: IP54 including upside-down, class II

Cable: Fixed, 4 wires x 0.75mm² PVC, standard 1 meter

FlowCon EV.1.4

Supply voltage: 24V AC/DC -10%/+20%, 50/60 Hz

Type: Thermal Power consumption: 1 W

Control signal: ON/OFF, normally closed Failsafe function: Yes, normally closed²

End switch: Yes

Switching point: Approximately 2mm

Switching capacity: 24V AC, 3A ohm resistive load, 1A inductive load

Operation time: Approximately 4 minutes

Actuating force: 100N ±5%
Ambient temperature: 0°C to +60°C

Protection: IP54 including upside-down

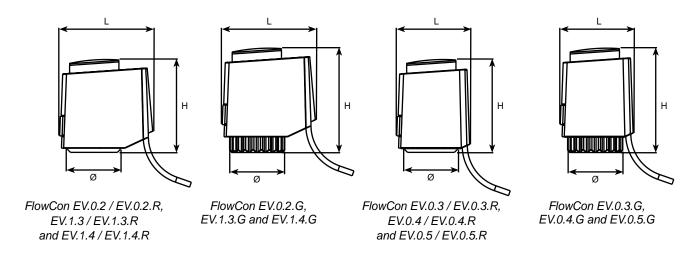
Cable: Fixed, 4 wires x 0.75mm² PVC, standard 1 meter

Note 2: To ensure that the valve is in an open position during commissioning of the system, the actuator will be delivered in open position and remain in this position until it is electrically operated first time.

DIMENSIONS AND WEIGHTS (NOMINAL) (measured in mm unless noted)

Actuator	Valve size	L	Ø	Н		Weight ³
				Min.	Max.	(kgs.)
EV.0.2 / EV.0.2.R	15 20 25	61.5	36.2	55.1	60.1	0.119
EV.0.3 / EV.0.3.R		48.4	36.2	54.2	59.2	0.108
EV.0.4 / EV.0.4.R						
EV.0.5 / EV.0.5.R						
EV.1.3 / EV.1.3.R		56.0	36.2	55.5	60.5	0.158
EV.1.4 / EV.1.4.R						
EV.0.2.G	15 20 25	61.5	36.8	64.6	69.6	0.127
EV.0.3.G		48.4	36.8	64.2	69.5	0.116
EV.0.4.G						
EV.0.5.G						
EV.1.3.G		56.0	37.8	64.8	69.8	0.166
EV.1.4.G						

Note 3: The weight includes actuator, adaptor ring and 1 meter cable.

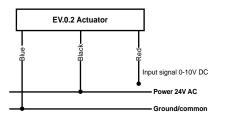


Insert end switch: O=no end switch 1=incl. end switch Insert control type: 2=24V, 0-10V modulating (only without end switch) 3=230V ON/OFF 4=24V ON/OFF 5=110V ON/OFF (only without end switch) Insert type of adaptor ring: Leave blank=black adaptor ring (for all FlowCon valves except FlowCon T-JUST and FlowCon EVC) R=red adaptor ring (for FlowCon T-JUST) G=grey adaptor ring (for FlowCon EVC)

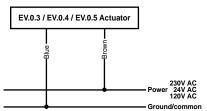
Example: EV.0.3.B=FlowCon EV 230V ON/OFF actuator (with black adaptor ring) with end switch.

WIRING INSTRUCTION

FlowCon EV.0.2



FlowCon EV.0.3 / EV.0.4 / EV.0.5



FlowCon EV.1.3 / EV.1.4

